Barshinger LS&P Building Lancaster, PA

## **Lighting Proposal Memo**

#### **Executive Summary:**

I have decided to explore other lighting options for 6 spaces of this building. I have chosen these spaces either because of their overall importance to the function of the building, or the level of importance Franklin & Marshall College has placed on a particular space. There are two spaces that are critical to allowing the building to function as a learning and gathering space: the lab spaces and the atrium. When advertising this building on their website, Franklin & Marshall always shows a picture of the front façade, which implies that this is the side of the building the college is most proud of and wants to showcase. This makes it a great candidate for further analysis. Three other spaces are mentioned frequently as being key features of the space: the Lecture Room, the Humanities Common Room, and the Humanities Garden. The goal for this thesis will be to enhance the aesthetic quality of these spaces, while still having a balance of low energy consumption and good space functionality.

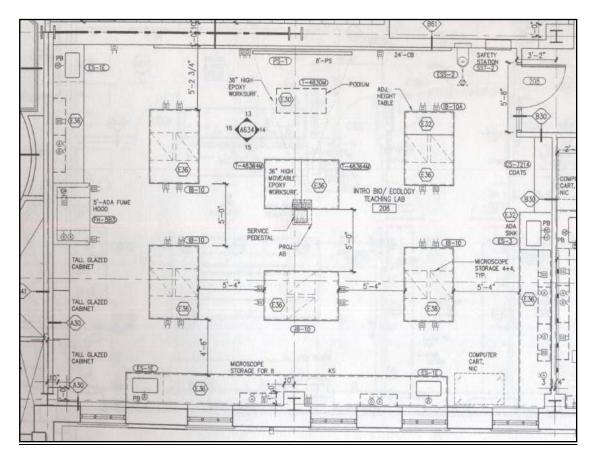


### **Proposed Spaces:**

Large Work Space: Typical Lab Space

Space Name	:: Intro Bio / Ecology Teaching Lab	Space Number: 208
<u>Maximum E</u>	Dimensions: 29'2" x 40'4" x 9'4" Width Length Height	General Shape: Rectangular
<u>Materials:</u>	Ceiling – Acoustical Ceiling Tile Walls – Gypsum Board Floor – Vinyl Composite Tile	Const. Document Ref.: A122B A210

<u>Main Activities</u>: There is a good amount of lab space on the second and third floors of the building, and this seems to be a good representation of those other spaces. The main tasks in this room would be experimentation and teaching/learning. Writing down measurements, reading lab instructions, and overall group work are also important tasks here



Jason	Weaver
10/5/2	2007

## Barshinger LS&P Building Lancaster, PA

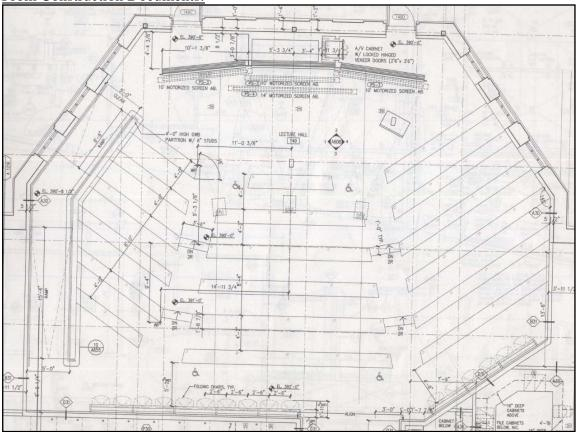
BIOLOGY RESEARCH LAB	UAB WRITE-UP 330	BIOLOGY RESEARCH LAE
IN TRO	BID	INSTRU
TEACHIN	C LAB	& PREP
20	B	206

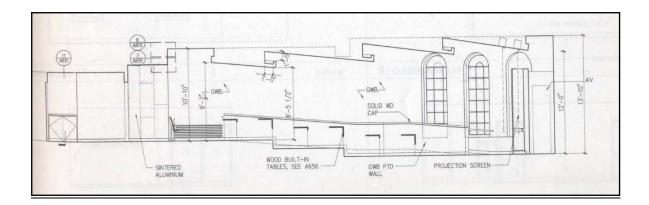


Source: http://www.flickr.com/photos/fandm/sets/72157601193761478 Linked from Franklin & Marshall College's official website http://www.fandm.edu

Jason Weav 10/5/2007	er	Barshinger LS&P Buil Lancaster, PA	ding Lighting/Electrical Mistrick
Special Purpose Space 1: Lecture Hall			
Space Name	e: Lecture Hall		Space Number: 149
<u>Maximum I</u>	Dimensions: 45'0'	' x 61'2'' x 8'6''-13'6'' Length Height	General Shape: Hexagonal/Sloped
<u>Materials:</u>	Ceiling – Acoust Gypsun Walls – Gypsum Floor – Carpet	n Board	Const. Document Ref.: A121C A608

<u>Main Activities:</u> Franklin & Marshall College intends this room to act as a showcase room for the campus. They want to attract guest lecturers and seminars to the campus, and for them to be presented here. Other potential uses include class lectures (though the university would like to avoid this) and professional presentations.





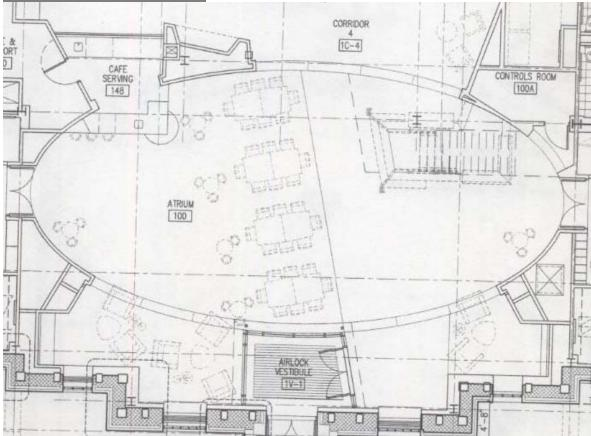
Photography:



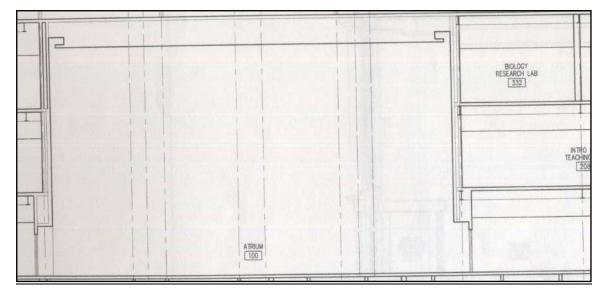
Source: http://www.flickr.com/photos/fandm/sets/72157601193761478 Linked from Franklin & Marshall College's official website http://www.fandm.edu

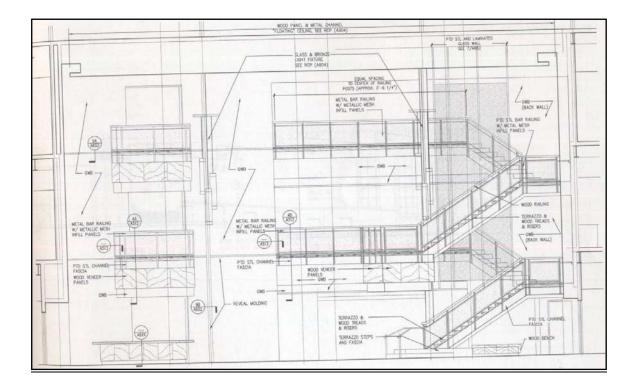
Jason Weav 10/5/2007	rer	Barshinger LS&P Building Lancaster, PA	g Lighting/Electrical Mistrick
Circulation	Space: Atrium		
Space Name	e: Atrium		Space Number: 100
<u>Maximum I</u>	Dimensions: 42'0'	' x 66'6'' x 40'4'' Length Height	General Shape: Oval
Materials:	Ceiling – Wood		Const. Document Ref .: A101
	Gypsun	n Board	A210
	Walls – Gypsum	Board	A211
	Floor – Carpet		A607
	Tile		

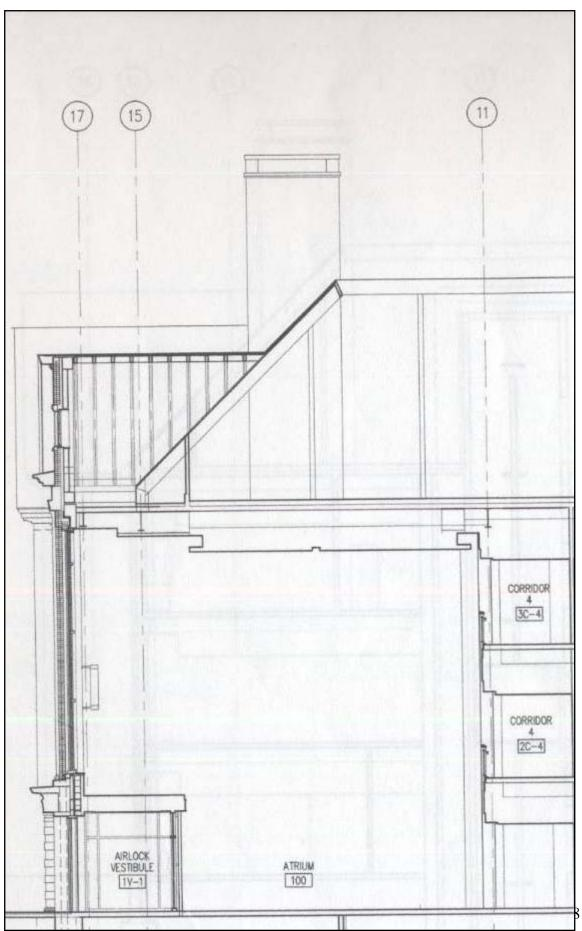
<u>Main Activities:</u> This three-story atrium is the backbone of the building, and nearly every person who enters this building must go through the atrium. General egress is a major task. This will also be an informal meeting place (complete with café), so other critical tasks include speaking, reading, writing, group work, and eating,




# Barshinger LS&P Building Lancaster, PA










Source: http://www.flickr.com/photos/fandm/sets/72157601193761478 Linked from Franklin & Marshall College's official website http://www.fandm.edu



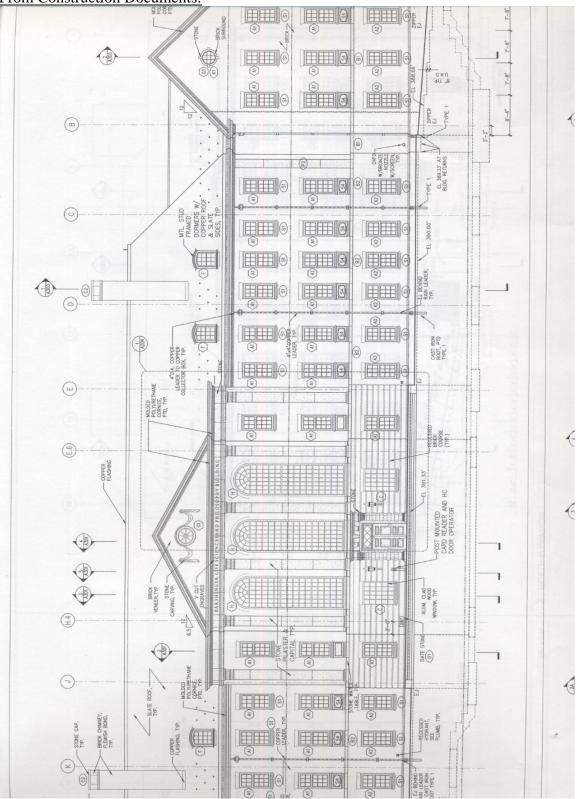
Source: http://www.flickr.com/photos/fandm/sets/72157601193761478 Linked from Franklin & Marshall College's official website http://www.fandm.edu



Source: http://www.flickr.com/photos/fandm/sets/72157601193761478 Linked from Franklin & Marshall College's official website http://www.fandm.edu

Jason Weaver 10/5/2007	Barshinger LS&P Building Lancaster, PA	Lighting/Electrical Mistrick
<b>Outdoor Space 1:</b> Front Faca	ide	
Space Name: East Façade		Space Number: N/A
Maximum Dimensions: 260'		General Shape: Rectangular
<u>Materials:</u> Facade – Brick Concre	ete	Const. Document Ref .: A201

<u>Main Activities:</u> I am including the adjacent sidewalk in my study of this area. The critical need of this space is nighttime security. Students are going to be using this sidewalk at night, so they need to be able to see enough to walk and to feel safe.

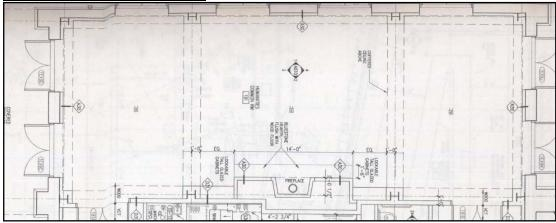


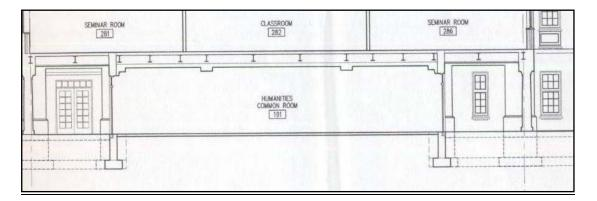


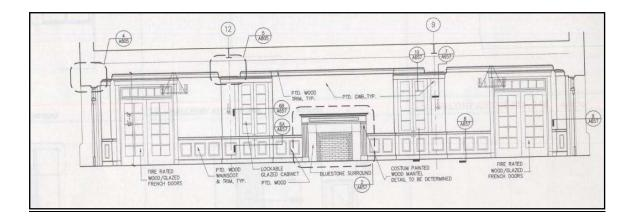
Source: http://www.flickr.com/photos/fandm/sets/72157601193761478 Linked from Franklin & Marshall College's official website http://www.fandm.edu

Jason Weav 10/5/2007	er	Barshinger LS&P Buildin Lancaster, PA	ng Lighting/Electrical Mistrick
Special Pur	pose Space 2: Hu	imanities Commons	
Space Name	e: Humanities C	Common Room	Space Number: 191
<u>Maximum I</u>	Dimensions: 22'0'	" x 59'4" x 11'10" Length Height	General Shape: Rectangular
Materials:	Ceiling – Plaster		Const. Document Ref .: A121A
	Walls – Gypsum	Board	A210
	Wood		A211
	Floor – Wood		A610

<u>Main Activities:</u> Franklin & Marshall College wanted this space to be for the students. It acts as a gathering space for students and student organizations. Small meetings will happen here, as will quiet study and reading.







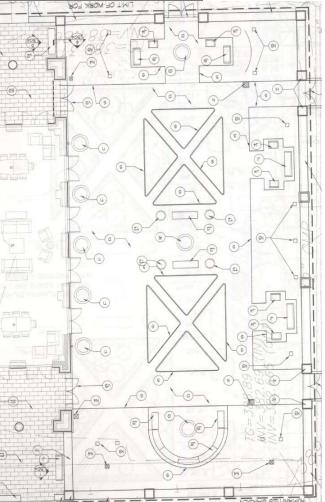


Source: http://www.flickr.com/photos/fandm/sets/72157601193761478 Linked from Franklin & Marshall College's official website http://www.fandm.edu

## Outdoor Space 2: Humanities Garden

Space Name: Humanities Garden	Space Number: N/A
Maximum Dimensions: 28'2" x 60'0" <sub>Width</sub> Length	General Shape: Rectangular
Materials: General – Brick	Const. Document Ref .: L201

<u>Main Activities:</u> During the day, the space will be used by students as a place to relax, read, eat, or talk. Daylight should be more than sufficient for those tasks. At nighttime, fewer students will gather here, and security will be the biggest concern, as will general egress through the garden.





Source: http://www.flickr.com/photos/fandm/sets/72157601193761478 Linked from Franklin & Marshall College's official website http://www.fandm.edu